Visiting Manatee Lagoon

Visual Checklist







Visiting Manatee Lagoon

Visual Checklist

Instructions:

- 1. Before you visit, print out the checklist and pictures to help plan your visit.
- 2. Pick out different attractions you want to see and cut out the corresponding cards and attach them to your checklist.
- 3. Feel free to use additional cards to indicate if you need to do anything additional. You can add more cards to your checklist while you are at Manatee Lagoon.
- 4. Bring your checklist to Manatee Lagoon and check off each attraction you visit with a pencil.





I need a quiet space



I need a restroom



I need to sit down



I need a break



I have a question



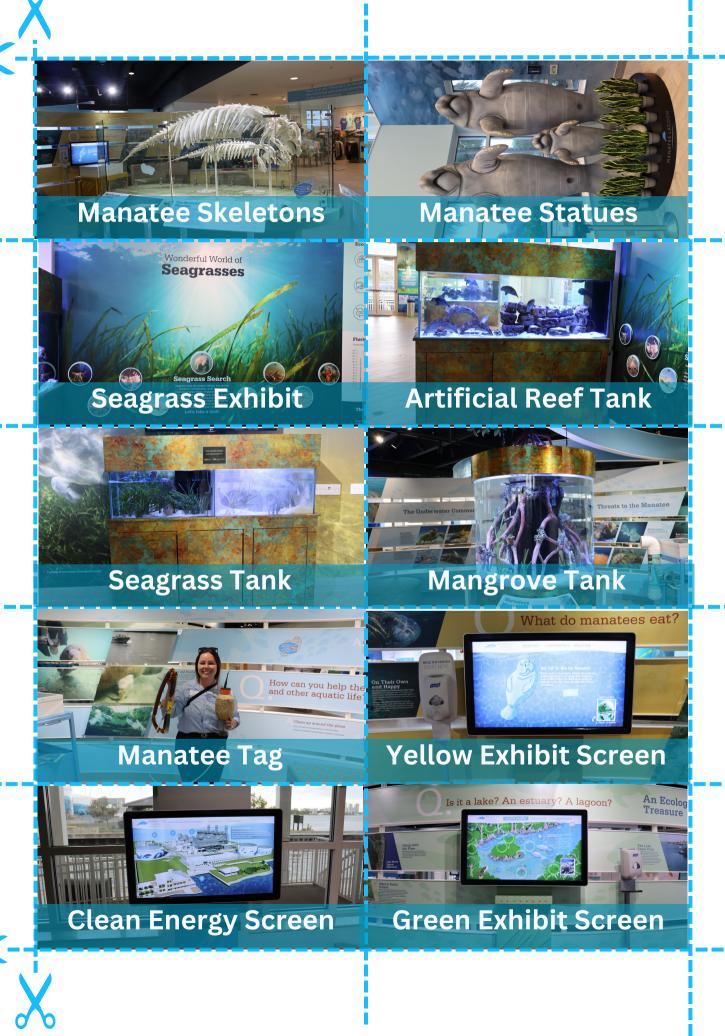
I need a drink of water

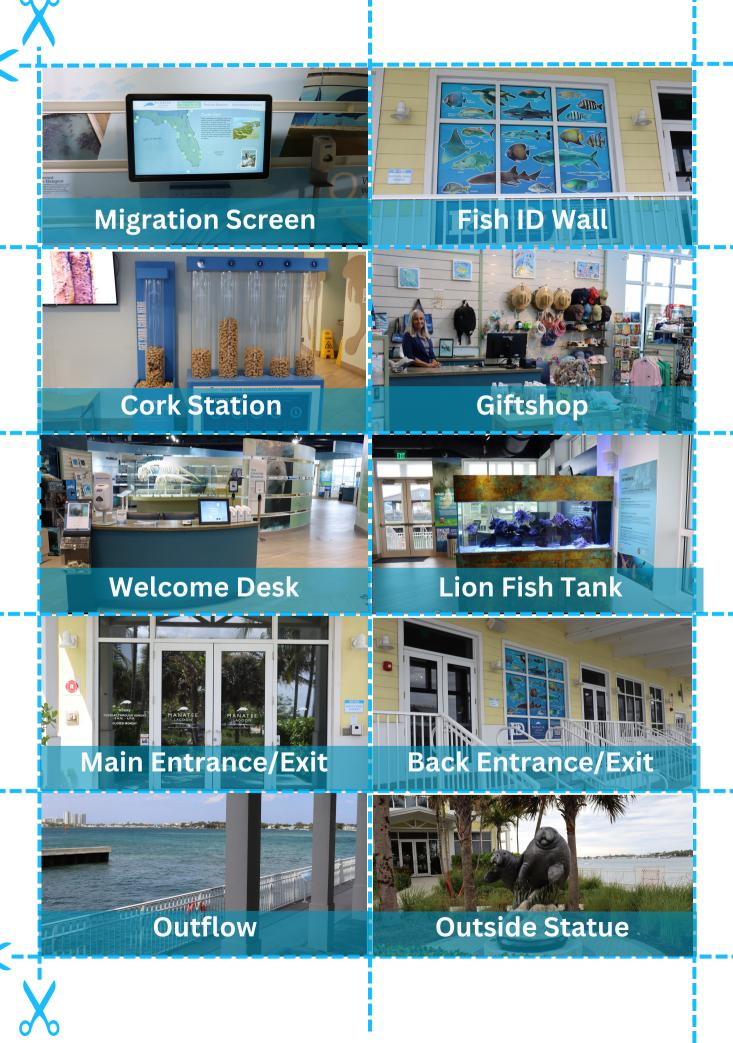


I need food




I want to go home





The below activities cold be unavailable due to our second floor being closed for maintenance or private events.



My Manatee Lagoon Checklist

I will see or do:	Complete



My Manatee Lagoon Checklist

I will see or do:	Complete



My Manatee Lagoon Checklist

I will see or do:	Complete



Manatee Lagoon's Rules

- I will walk with my group when moving from station to station.
- I will raise my hand if I have a question.
- I will walk slowly at Manatee Lagoon.
- I will keep my both of hands by my side and observe the fish with my eyes.
- I will use my indoor talking voice.
- I will keep both of my feet on the ground when I look for manatees.

If you have any questions, please email info@visitmanateelagoon.com.

